



SUMMER HOLIDAYS HOMEWORK

CLASS:-U.K.G

Dear Parents,

Summer Vacation is a long time to rejoice and recreate for all children. It is an appropriate period when the parents spend quality time with their children and discover their hidden potential, realize their talents and boost their self esteem.

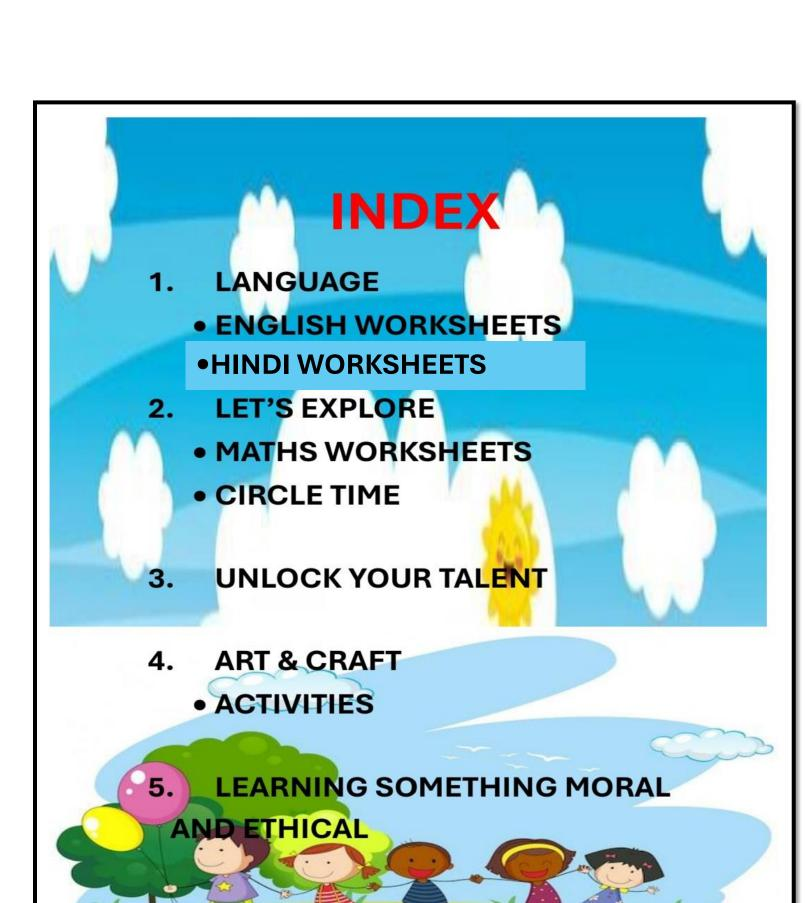
- * Vacation give children a chance to relax. Besides relaxing, there should be a healthy mix of play and work. Punctuate their relaxed moments with constructive and creative work, this will surely enhance their confidence.
- *Encourage your child to take healthy food.
- *Take your child for outing and fun. Try to spend maximum time with him/her & develop an everlasting bond.
- * Make sure that your child completes his/her homework neatly.
- * Help your child inculcate good habits.
- * Recite a story to your child and ask him/her to narrate it. Converse with your child in English. So spend these holidays creating an environment filled with fun, frolic, learning & education.

Help your child make an attractive handmade folder with Pastel sheet. Decorate it and compile all the homework in it.


*Use this link for letter sounds recognition for English.

https://youtu.be/hq3yfQnllfQ?feature=shared










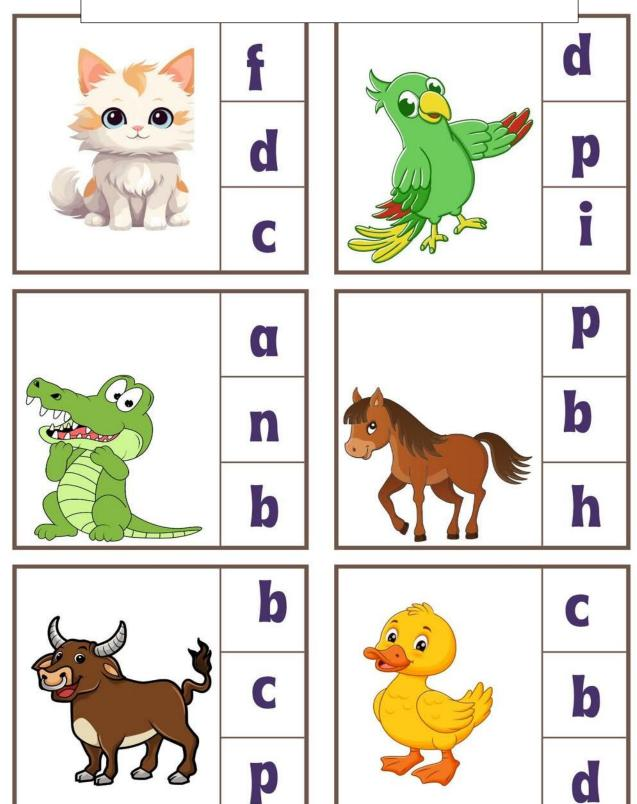


Let's read.


- 1. Dad is a man. The man has a hat. Dad has a bag.
- 2. Pat is a lad. The lad is on a mat. Pat has a cap.
- 3. Sam is a cat. The cat has a nap. Sam is on a rag.
- 4. Nan is a rat. The rat is on a can.
- 5. The jam is in the pan. The fan is in the bag.




ENCIRCLE THE CORRECT LETTER

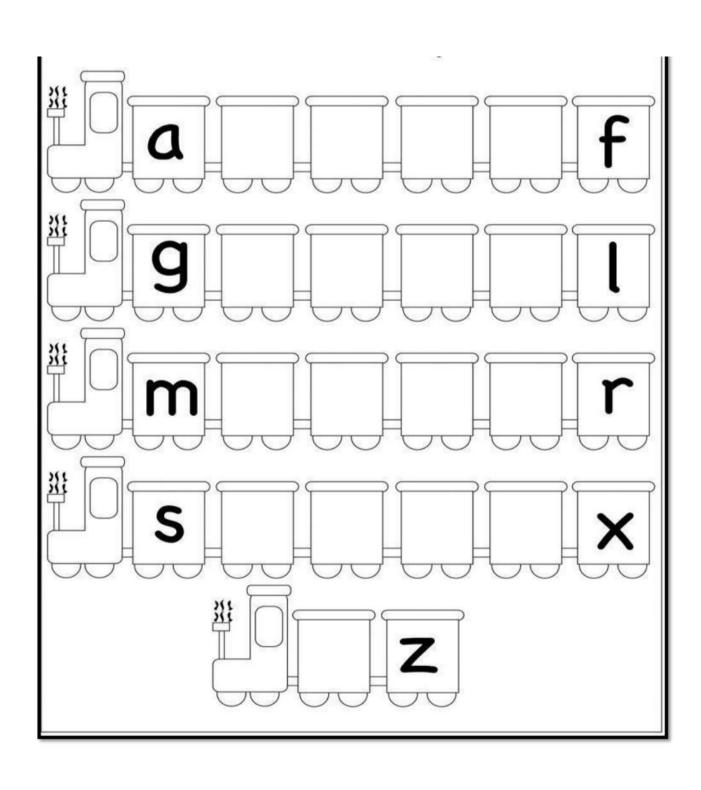


FILL IN THE MISSING LETTERS






FINISH THE ALPHABET TRAIN.





पहचानिए और लिखिए



वर्ण को सही चित्र से मिलाइए।



3 ऊ आ ए ठ एं ई




सही वर्ण को चित्र से मिलाओ

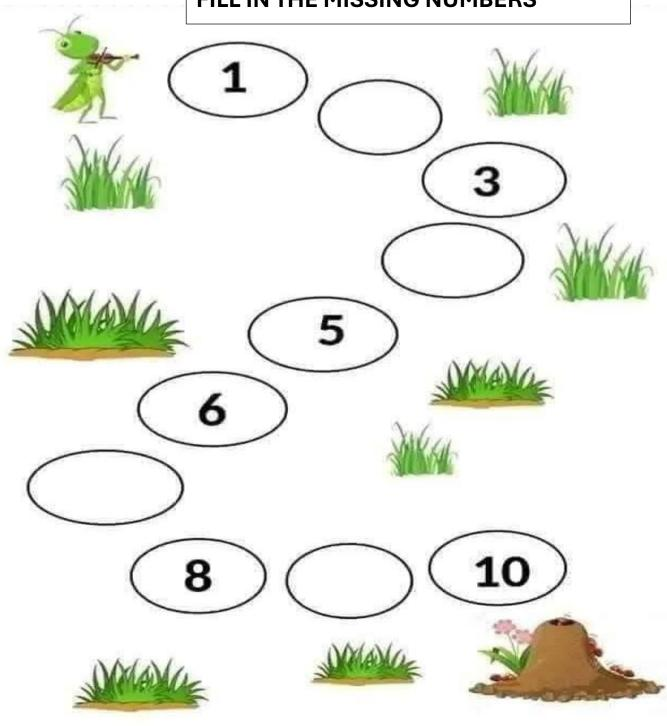



सही अक्षर पर गोला लगाओ (अ - अः)





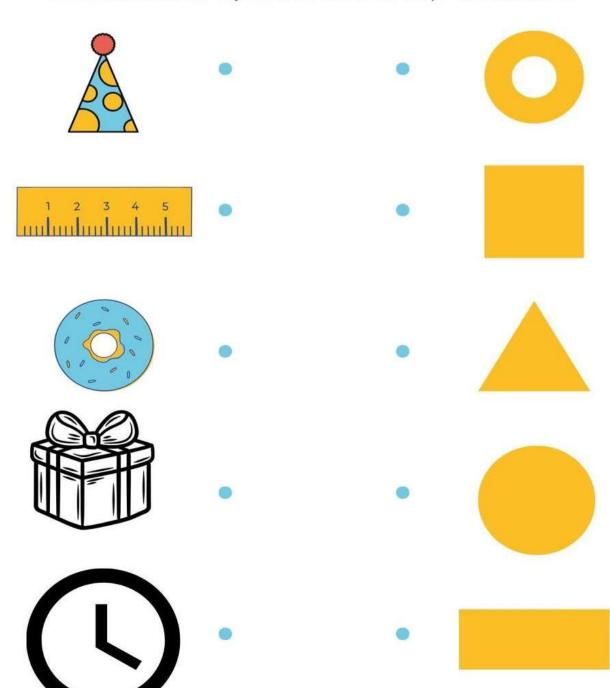
FILL IN THE MISSING NUMBERS





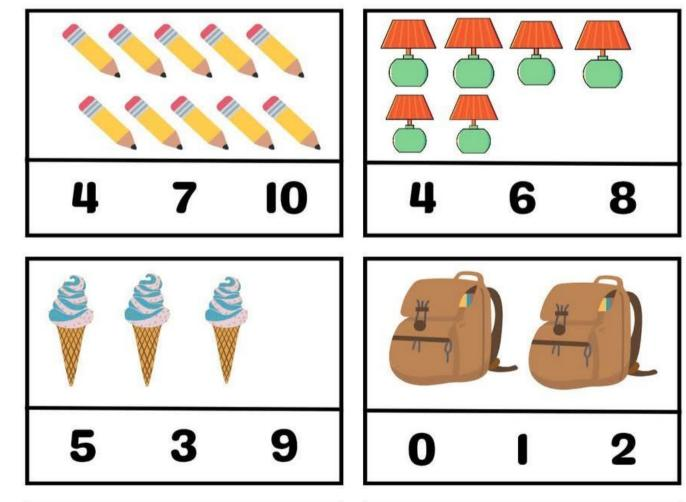
Match The Shapes

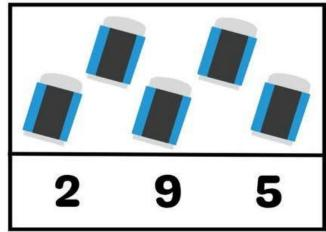
Draw a line from the object on the left to the shape that matches it.

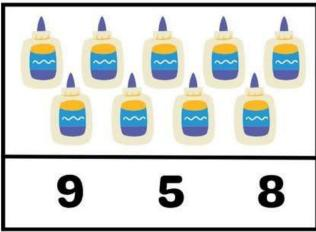


Count and Match

Circle the correct number of images



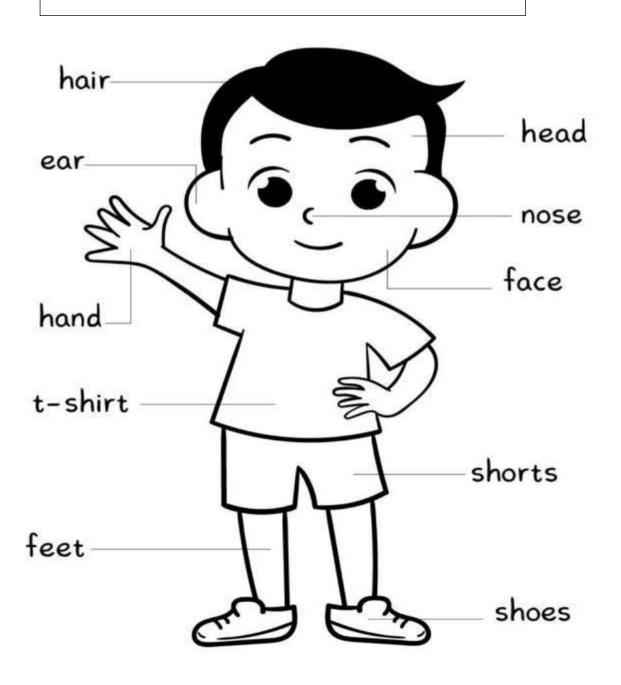






This is Me!

Colour and talk about me!



CIRCLE THE ODD ONE





Colour The Picture



Colour The Picture





- 1. Come to the table with clean hands and face.
- 2. Put your napkin on your lap.
- 3. Start eating when everyone else does-or when given the okay to start.
- 4. Stay seated and sit up straight.
- 5. Keep elbows (and other body parts) off the table while eating.
- 6. Chew with your mouth closed and don't talk until you've swallowed.
- 7. Don't make bad comments about the food. Say "Please pass the..." instead of reaching.
- 8.Don't make rude noises like burping or slurping.
- 9. Ask to be excused when finished. Thank your host or whoever prepared the meal.
- 10. Offer to help clear the table.

Help Me Grow

Mom and Dad during these vacation, please make me independent. I want to learn how to:

- *Button up my shirt
- *Put on my socks and shoes
- * Follow routine
- *Eat food on my own
- * Pack my bag
- * Read books



- Loving the younger ones
- Wishing and welcoming guests
- Conversing confidently with visitors and relatives
- Keeping the house clean and tidy
- Speaking politely
- Helping you in the household chores
- Practicing personal hygiene independently
- Correct usage of magical words like: Sorry, Thank you and Please





Grade: U.K.G

ENGLISH:

ORAL: BOOK READING: Lesson 1, 2.

PICTURE COMPOSITION: L-1,2, CONVERSATION: Myself.

OPPOSITES (ORAL): Open-close, here-there, right-wrong,

happy-sad.

RHYMES: Thankyou God, Our Helpers, Super Manners, Vegetables.

STORY: Bal Ganesha and the cat. (Que /Ans.)

WRITTEN: Capital A to Z, Small a to z, a to j (small cursive handwriting), Match pictures with correct letters, Dictation('a' and 'e') sound words, What comes after?, See & write the first letter, Fill in the missing letters, Match the pictures with the correct word, See the picture and write the correct word.

MATHS: Oral-Forward Counting 1-50, How many? Recognition of shapes & Numbers, Shapes-Circle, square, triangle, rectangle.

Written: 1-50 Forward Counting, Recognition (1-50), Count & Write, Match the shapes, What comes after,

between? (1-50), Fill in the missing numbers? (1-50), Reverse Counting (10 to 1).

HINDI ORAL: स्वर की पहचान करो (अ - अः),

कविता : प्यासा कौआ, समय की कीमत,पेड़, प्यारी नानी ।

लिखितः अ-अः ,देखो और लिखो ,मिलान करो ।

PUNJABI ORAL: ੳ-व।



